

# Customized Luxury Piano Shaped Chocolate Gift Packaging Box with Magnetic Closure

### **Basic Information**

Place of Origin: Guangdong, China

Brand Name: OEM
Model Number: OEM
Minimum Order Quantity: 500 pieces
Price: customization
Packaging Details: Standard

Chocolate box heart

• Payment Terms: customization

• Supply Ability: 1000000 Piece/Pieces per Month



### **Product Specification**

Industrial Use: Food, Calendar Chocolate Box

Use: ChocolatePaper Type: Paperboard

Printing Handling: Embossing, Glossy Lamination, Matt

Lamination, Stamping, UV Coating, Varnishing, VANISHING, Gold Foil

Custom Order: AcceptFeature: Recyclable

Shape: Heart, Heart Shape, Rectangle Shape

• Box Type: Rigid Boxes

• Size: 17\*5\*25cm, Customized

Color: CMYK,PantoneLogo: Customer's Logo

• Design: Customer's Specific Requirement

Surface Finish: Matte /Glossy Lamination

Matarial Otrocatora



### More Images







### **Product Description**

### Custom Paper Packaging Box For Gift Wholesale

Custom luxury red black cardboard empty square diamond packaging gift Product name

bonbon sweet candy heart shape chocolate box for lovers

Dekun, OEM/ODM Brand name Color accept customized

Size 23.8\*21cm, 20\*16.5cm or Custom

Material Art paper, Coated paper, kraft paper, cardboard etc.

Glossy or matte lamination, glossy or matte varnish, UV varnish, Spot UV, Finishing

embossing, debossing, hot stamping, etc.

Design/Logo Customer's logo

MOQ 500pcs, 1000pcs based on products

Quotation Basd on material, size, thickness, print color, quantity **Delivery Times** Sample:within 3-7days. Production:7days or more

Express delivery(DHL, UPS, TNT,Fedex,etc)

Delivery way By air

By sea (FOB port: Shenzhen)

T/T,L/C, Western union, Paypal etc(30% deposit and 70% balance against Payment

the copy of B/L)

Qi Lin City Ind. Area, Zengbuchu Chashanzhen, Dongguan, Guangdong, Factory

Rm. 1, 13/F1, Zhongqiao Bldg., Qifeng Rd. Dongguan City, Guangdong, **Export Dept** 

### **Detailed Images**







Style / Size / Color

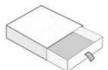
# Step 1 Box Confirm the type of Style the box you want!



Paper Bag



Packaging Box



Drawer Box



Top & Bottom



Packaging Box Magnetic Box





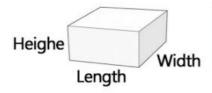
Folding Box



Ribbon Gif Box

Step 2 Box Size & Choose Board Thickness Thickness

What is the Weinght of items to be placed









## Step 3 Printing Color



Be used for the printing of varied colors!




Ribbon

## Step 4 Surface Treatment



## Step 5 Insert



Why Choose Us

## Step 6 About Us







Dongguan Dekun Printing Co.,Ltd. was founded in 2013 andbased in Dongguan. Very Close To Shenzhen Port. The Transportation Is Extremely Convenient!We are a professional manufacturer of various types of paper packaging and printing products designed and produced. After 9 Years Of Development And Growth, There Are Currently More Than 200 Permanent Employees.we Have An Active And Passionate Sales Team.







We Have The Ability To Provide Professional Service And High Quality Products.

We Hope To Become Your Sincere Work Partner, And Will Do Our Utmost To Provide You The Best Service!

## Step 7 Shipping And Payment





**FAQ** 

### Step 8 FAQ

Q1: Do you have your own factory?

A: We have our own factory in Dongguan, Guangdong, China, close to the port, so we have an advantage in price and quality control.

Q2: What is the price and how can we get a quote quickly?

A: We will offer you the best quote after we get the product specifications such as material, size, shape, color, quantity, surface finishing, etc.

Q3: Can you help with the design?

A: Sure, we have professional designers to offer the design service.

Q4: If I found some quality problem after I received the goods, could you arrange the replacement for me right away?

A: If the quality problem caused by us, we will arrange replacement right away.

Q5: What is your lead time?

A: Standard Lead time for bulk order is 15-20 working days after details confirmed and deposit received, it's flexible based on your requests, contact us with details, we'll take care of what you need.

